Fax: +974 444 19578

ا**لبنك التجاري للخدمات المالية (ذ.م.م.)** ص.ب ٢٣٢٣، الدوحة، قطر هاتف: ٩٧٢٢ ع٩٧٤ + فاكس : ٩٧٧٨ ع٩٤٤ ع٩٧٨+



October 10, 2022

#### **GLOBAL MARKETS**

Indices	Closing_	Cha	nge	Perforn	nance
muices	Level	Value	(%)	MTD (%)	YTD (%)
Global					
S&P 500	3,639.7	(104.9)	(2.8)	1.5	(23.6)
Dow Jones Ind. Average	29,296.8	(630.2)	(2.1)	2.0	(19.4)
Nasdaq 100	11,039.5	(446.0)	(3.9)	0.6	(32.4)
FTSE 100	6,991.1	(6.2)	(0.1)	1.4	(5.3)
DAX 30	12,273.0	(197.8)	(1.6)	1.3	(22.7)
CAC 40	5,866.9	(69.5)	(1.2)	1.8	(18.0)
BIST 100	3,567.6	13.8	0.4	12.2	92.0
Nikkei	27,116.1	(195.2)	(0.7)	4.5	(5.8)
Hang Seng	17,740.1	(272.1)	(1.5)	3.0	(24.2)
Shanghai Composite	3,024.4	NA	NA	NA	(16.9)
BSE Sensex	58,191.3	(30.8)	(0.1)	1.3	(0.1
GCC					
QE Index	12,983.3	(45.4)	(0.4)	2.6	12.1
Saudi Arabia (TASI)	11,566.5	(191.3)	(1.6)	3.1	4.2
UAE (ADX)	9,905.4	NA	NA	1.6	16.7
UAE (DFM)	3,373.0	NA	NA	1.0	5.5
Kuwait (KSE)	7,180.5	(68.6)	(1.0)	1.1	2.0
Oman (MSM)	4,557.3	(18.1)	(0.4)	0.6	10.4
Bahrain (BAX)	1,883.0	(1.0)	(0.1)	0.1	4.8
MSCI GCC	762.4	0.6	0.1	3.1	3.0
Dow Jones Islamic	4,592.4	(0.6)	(0.0)	1.7	(28.8)
Commodity					
Brent (USD/bbl)	97.9	3.5	3.7	11.3	25.9
WTI (USD/bbl)	92.6	4.2	4.7	16.5	23.2
Natural Gas (USD/mmBTU)	6.7	(0.2)	(3.2)	(0.3)	80.9
Gold Spot (USD/t oz.)	1,700.5	(11.2)	(0.7)	2.3	(6.9)
Copper (USD/lb)	3.4	(0.1)	(1.8)	(0.9)	(23.4)

# **QATAR MARKET OVERVIEW**

GCC Fundamentals	P/E (x)	P/B (x)	Dividend Yield (%)	Value Traded (USD mn)
Qatar All Share	14.6	1.6	3.4	142.6
DSM 20	14.4	1.6	3.5	127.4
Saudi Arabia (TASI)	19.0	2.8	2.9	1,306.9
UAE (ADX)	20.5	2.8	2.1	359.4
UAE (DFM)	9.5	1.1	3.2	77.2
Kuwait (KSE)	12.8	1.7	2.8	821.5
Oman (MSM)	12.4	0.9	4.6	6.4
Bahrain (BAX)	7.1	1.0	0.0	1.0

Source: Refinitiv Eikon							
Qatar Trading Activity	Close	Close 1D Change		Perfor	mance	Vol.	P/E
	Price	Value	(%)	YTD (%)	YoY (%)	('000)	TTM
Top Gainers							
NAT LEASING CO	1.0	0.0	4.5	1.6	(12.7)	20,415.6	NA
DOHA INS CO	2.1	0.1	3.5	7.8	7.3	38.6	11.1
MAZAYA	0.9	0.0	2.1	(5.1)	(20.6)	11,145.3	NA
VODAFONE QATAR	1.6	0.0	0.6	(2.2)	(2.5)	1,610.9	16.8
OOREDOO QSC	9.3	0.1	0.5	31.8	27.5	653.1	12.0
Top Losers							
INMA HOLDING	5.7	(0.1)	(2.1)	45.1	15.4	498.7	32.5
ESTITHMAR HLD	2.0	(0.0)	(2.1)	59.8	36.4	8,368.0	31.2
QA GAS TRANSPO	4.0	(0.1)	(2.1)	21.6	28.5	904.3	15.4
QATARI INV GRP	1.9	(0.0)	(2.0)	(14.9)	(25.9)	1,240.4	9.8
QA NAT CEMENT	4.7	(0.1)	(1.6)	(8.2)	(6.9)	173.5	12.7

Source: Refinitiv Eikon; Note: Prices are in local currency.

### **MARKET COMMENTARY**

#### Global

Wall Street fell sharply on Friday following a solid jobs report for September that increased the likelihood the Fed Reserve will barrel ahead with an interest rate hiking campaign many investors fear will push the US economy into a recession. The DJIA fell 2.1%, the S&P 500 lost 2.8% and the Nasdaq 100 dropped 3.9%.

European shares dropped sharply, after strong growth in US jobs. The continent-wide STOXX 600 index was down 1.2%, logging a third straight session of declines.

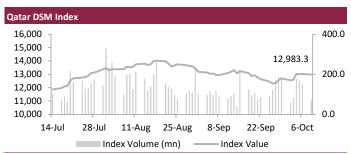
Japan's Nikkei share average lost 0.7% overall to snap a four-day winning streak as tech stocks fell, with Sharp Corp and others hit by concerns about the industry outlook after warning signs from overseas heavyweights Advanced Micro Devices and Samsung Electronics. Hong Kong shares fell 1.5% as slowing economic growth and strict COVID-19 curbs.

#### GCC

Saudi Arabia's stock market ended lower on Sunday, extending losses for a second session as investors continued to take profits. The benchmark index dropped 1.6%, with Retal Urban Development Co losing 1.4% and Al Rajhi Bank retreating 2.1%. The Saudi bourse extended losses as traders moved to secure their gains after the recent rebound. No trading happened in Dubai and Abu Dhabi stock markets as the exchange remained closed.

#### Oatar

Qatar benchmark index ended the day 0.4% lower, hit by Inma Holding (-2.1%) and Estithmar Holding also (-2.1%) were the top losers of the day. Out of the 44 traded stocks, 9 advanced, 30 declined and 5 remained unchanged. Total traded volume in the market was lower than the previous trading session. The Telecoms index up 0.6% and the Insurance index advanced 0.3% while the Transportation index down 1.5%.



Source: Refinitiv Eikon

QE Sector Indices	Closing Level	1D Change (%)
Banks & Financial Services	5,438.8	(0.1)
Consumer Goods & Services	8,757.4	(0.2)
Industrials	4,679.0	(0.3)
Insurance	2,624.9	0.3
Real Estate	1,842.6	(1.0)
Telecoms	1,333.1	0.6
Transportation	4,579.2	(1.5)

Qatar Trading Summary	Buy (%)	Sell (%)
Qatari Individuals	32.9	60.4
Qatari Institutions	21.3	20.0
Qatari – Total	54.1	80.3
Foreign Individuals	14.5	13.0
Foreign Institutions	31.3	6.6
Foreign – Total	45.9	19.7

Source: Qatar Exchange

Tel: +974 4449 5522 Fax: +974 444 19578 **البنك التجاري للخدمات المالية (ذ.م.م.)** ص.ب ٢٣٢٣، الدوحة، قطر هاتف: ٩٧٢٢ ع٩٧٤ + فاكس: ٩٧٧٨ ع٩٧٤ +



October 10, 2022

## **GLOBAL NEWS**

- Employers in the US hired more workers than expected in September, while the unemployment rate fell to 3.5%, indicating a tight labor market that will keep the Federal Reserve on its aggressive monetary policy tightening campaign for the foreseeable future. (Source: Reuters)
- The Biden administration issued a broad set of export controls, including a measure to bar China from purchasing certain semiconductor chips made anywhere in the world using US equipment. (Source: Reuters)
- If Britain cannot import enough electricity from Europe and cannot attract enough gas imports to fuel gas-fired power plants, it may face three-hour planned power outages for homes and businesses this winter, the National Grid issued a warning. (Source: Reuters)
- Data showed that inflation's stranglehold on the German economy was tightening, with an increase in import prices and falls in industrial output and retail sales adding to signs that Europe's largest economy is heading for recession. (Source: Reuters)
- Mizuho Financial Group Inc. announced that a subsidiary has agreed to buy a roughly 20% stake in online brokerage Rakuten Securities Inc. for approximately JPY 80bn (USD 554mn). (Source: Mainichi)
- Household spending increased by 5.1% YoY in August as Japan experienced its first summer without anti-coronavirus restrictions in three years, prompting consumers to spend despite rising living costs clouding the economic outlook. (Source: Mainichi)
- Japan's foreign currency reserves fell by a record USD 54bn to USD 1.238tn at the end of September, following the first intervention in 24 years to halt the JPY rapid depreciation, according to data from the Finance Ministry. (Source: Mainichi)
- China has increased its tax and fee incentives and enterprisesupporting policies, providing not only timely rain to companies in financial drought but also a shot in the arm to the economy. (Source: China Daily)
- The Turkish government will effectively use all financial instruments at its disposal in its fight against rising consumer prices, the treasury and finance minister said, emphasizing that the country would eventually beat inflation permanently. (Source: Daily Sabah)

# **GCC NEWS**

- The MENA region's economies are expected to grow by 5.5% this year, the fastest rate since 2016, before slowing to 3.5% in 2023. Countries still struggling to recover from the long-term effects of the COVID-19 pandemic face new shocks from higher oil and food prices caused by the Ukraine conflict. (Source: Mubasher)
- The Emirates Nuclear Energy Corporation and the UAE Cyber Security Council signed a MoU to support the development and review of national level strategies, policies, and standards for the UAE energy sector's cybersecurity. (Source: Emirates News Agency)
- GIG Gulf, one of the largest insurance providers in the MENA region, announced that AM Best has reaffirmed its Financial Strength Rating of A and Long-Term Issuer Credit Rating of A for the second year in a row. The outlook assigned to these Credit Ratings is stable. (Source: Zawya)
- Non-oil trade at Dubai Airport Free Zone increased by more than 36% YoY in 2021, surpassing AED 162bn in 2018 compared to AED 119bn the previous year. As part of the Dubai Integrated Economic Zones Authority, DAFZ contributed 10.7% of Dubai's non-oil trade in 2021. (Source: Gulf News)
- Dubai Electricity and Water Authority has launched its DEWAVerse platform on the Metaverse, making it the first local

- government organization to do so to provide services to customers, employees, and members of society. (Source: Khaleej Times)
- In collaboration with international logistics service provider DB Schenker, ADNEC Group has signed a Preferred Service Provider Agreement with MICCO Logistics. The agreement was signed with the goal of providing and developing efficient regional and international logistics solutions to support exhibition, conference, and event organizers, exhibitors, and participants. (Source: Emirates News Agency)
- Saudi Arabia's decision to increase planned spending by 18% will reduce oil windfall savings, but the move could help the Kingdom accelerate its economic diversification, according to global rating agency Fitch. (Source: Arab News)
- Abdulmohsen Alhokair Group for Tourism and Development has received approval from its shareholders to reduce its capital by 52%. The hospitality company intends to reduce its share capital from SAR 650mn (USD 173mn) to SAR 315mn. (Source: Arab News)
- According to state news agency, the Saudi Ports Authority (MAWANI) has signed two contracts worth more than SAR 640mn (USD 170.3mm) to deepen and establish new wharves at Jeddah Islamic port. (Source: Reuters)
- The Saudi Ministry of Environment, Water, and Agriculture has launched 15 water and environmental projects in the Norther Borders region worth SAR 1.9bn (USD 503mn). (Source: Arab News)
- ▶ The Sultanate of Oman's total electricity production increased by 1.4% to 24,258 gigatonnes per hour at the end of July 2022. The National Centre for Statistics and Information reported that the Governorate of Dhofar increased total electricity production by 8.1% to 2,460 GWh by the end of July 2022. (Source: Oman Observer)
- Sohar International has announced a fully subscribed rights issue of OMR 160mn, following an overwhelming response from investors. The funds raised will help to strengthen the bank's capital base, allowing it to meet its ambitious strategic growth goals. (Source: Zawyar)
- Oman Insurance, a leading insurer in the UAE and the GCC, has rebranded as Sukoon. The new corporate logo was unveiled at the iconic Burj Khalifa. (Source: Trade Arabia)
- Bahrain's Electricity and Water Authority received three technical bids for its consultancy services tender for the Al Dur Independent Water and Power Plant's third phase. According to a Bahrain Tender Board notice, Deloitte and Touche, KPMG Fakhro, and Ernst & Young Middle East have submitted technical bids. (Source: Zawya)

#### **QATAR NEWS**

- Qatar's population has increased by 13.2% in the last year, according to official data, as the Gulf Arab state recruits thousands of foreign workers in preparation for hosting the soccer World Cup next month and dealing with an unprecedented influx of fans. (Source: Reuters)
- Lesha Bank, formerly known as Qatar First Bank, is pleased to announce that it has received Euromoney Market Leaders in Qatar ratings in four categories, establishing the Bank as a leader in investment banking in Qatar. (Source: The Peninsula)
- Commercial Bank, Qatar's leading digital bank, has joined forces with Qatar Society for Rehabilitation of Special Needs to fulfill its commitment to improving the health of the Qatari population and aiding those in need in society. (Source: The Peninsula)
- QNB Group, the MEA largest financial institution, has implemented several initiatives across its footprint to support the transition to a carbon-neutral economy. The Bank's business and operating model are incorporating sustainable environmental and social practices. (Source: The Peninsula)

ا**لبنك التجاري للخدمات المالية (ذ.م.م.)** ص.ب ٢٣٣٣، الدوحة، قطر هاتف: ٩٥٥٢ ع٩٧٤+ فاكس: ٩٧٧٨ ع٤٤٤ ع٩٧٨+



October 10, 2022

#### **FX RATES**

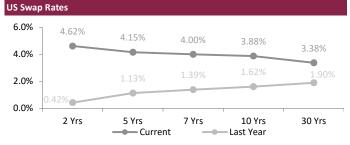
Currencies	Value	Currencies	Value
EUR/USD	0.9771	USD/QAR	3.6400
USD/JPY	145.3300	EUR/QAR	3.5566
GBP/USD	1.1114	JPY/QAR	0.0250
USD/CHF	0.9942	GBP/QAR	4.0455
USD/CAD	1.3737	CHF/QAR	3.6612
AUD/USD	0.6368	CAD/QAR	2.6498
NZD/USD	0.5611	AUD/QAR	2.3180
USD/INR	82.3200	INR/QAR	0.0442
USD/TRY	18.5620	TRY/QAR	0.1961
USD/ZAR	18.1232	ZAR/QAR	0.2008
USD/BRL	5.1996	BRL/QAR	0.7001

Source: Refinitiv Eikon

# **INTERBANK OFFERING & US SWAP RATES**

Duration	Overnight	1 Week	1 Month	3 Month	1 Year
LIBOR	3.07	0.08	3.31	3.91	5.00
EURIBOR	(0.65)	0.66	0.78	1.29	2.55
QAIBOR	2.25	2.25	2.35	2.45	2.75
SAIBOR	3.98	3.64	4.00	4.33	5.26
EIBOR	3.06	3.14	3.32	3.49	4.41
BMIBOR	3.87	4.05	4.80	5.00	5.62
KIBOR	1.75	2.63	2.75	3.19	3.81

Source: Refinitiv Eikon



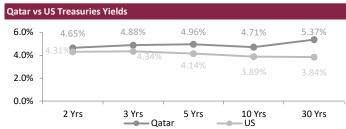
Source: Refinitiv Eikon

## **FX Commentary**

The USD strengthened on Friday after US data showing employers hired more workers than expected in September, suggesting the Federal Reserve will likely stick to its aggressive tightening policy for now. The US Dollar rose 0.5% at 112.79.

The EUR/USD traded down 0.5% at 0.9741 extending losses after the US jobs report. The GBP/USD went down 0.7% at 1.1084 after the British government reversed a planned cut to the highest rate of income tax. The USD/JPY traded up 0.1% at 145.33 which had prompted an intervention by Japanese authorities to shore up the fragile JPY. The USD/CAD went down 0.1% at 1.3737 as data showed Canada's economy adding jobs for the first time in 4M-22. The risk-sensitive AUD/USD traded down 0.5% at 0.6368 and the NZD/USD traded down 0.8% at 0.5611.

### **SOVEREIGN YIELD CURVES & CDS SPREAD**



Source: Refinitiv Eikon, Investing.com

5 Years CDS	Spread	6M Change
US	21.5	6.5
UK	45.2	31.2
Germany	25.0	11.0
France	32.5	5.0
Italy	173.9	71.4
Greece	191.9	65.2
Russia	12,840.2	(173.7)
Japan	28.2	10.2

5 Years CDS	Spread 6N	1 Change
Turkey	758.1	167.8
Brazil	285.2	67.8
Egypt	1,215.9	642.4
Abu Dhabi	57.1	10.2
Bahrain	295.0	(9.6)
Dubai	127.8	20.3
Qatar	57.6	6.4
Saudi Arabia	61.1	9.9

Source: Refinitiv Eikon, worldgovernmentbonds.com

### **ECONOMIC CALENDAR**

Time	Country	Event	Period	Survey	Prior
02:50	Japan	Current Account NSA JPY	Aug	121.8bn	229.0bn
02:50	Japan	Current Account Bal SA	Aug	NA	-6,29,000mn
02:50	Japan	Trade Bal Cust Basis SA	Aug	NA	-18,08,700mn
09:00	UK	Claimant Count Unem Chng	Sep	NA	6.3k
09:00	UK	ILO Unemployment Rate	Aug	3.6%	3.6%
09:00	UK	HMRC Payrolls Change	Sep	NA	71k
11:30	Euro Zone	Sentix Index	Oct	-34.7	-31.8
09:00	UK	Employment Change	Aug	-127k	40k
09:00	UK	Avg Wk Earnings 3M YoY	Aug	5.9%	5.5%
09:00	UK	Avg Earnings (Ex-Bonus)	Aug	5.3%	5.2%

Source: Refinitiv Eikon

البنك التجاري للخدمات المالية (ذ.م.م.) ص.ب ٢٣٢٣، الدوحة، قطر هاتف: ٩٧٤٢ ع٩٧٤ فاكس: ٩٧٤٤ ٤٣٤١



October 10, 2022

# QSE MAIN FINANCIAL INDICATORS (as on 09th October 2022)

Company   (%)		Dividend Yield	P/B Ratio	P/E Ratio	EPS	BV/Share	Stock Price	
ORB	Company	(%)			(QR)			Company
Comm. Bank of Catar	QNB					• • • •		QNB
Comm. Bank of Catar	Qatar Islamic Bank	2.28	2.36	16.66	1.42	10.47	25.24	المصرف
Ahil Bank	Comm. Bank of Qatar	2.23	1.18	13.41	0.50	5.95	7.11	
الدالي التالي ا	Doha Bank	3.16	0.53	9.70	0.23	4.60	2.36	بنك الدوحة
البداية التباء العالمة العالم	Ahli Bank	3.53	1.36	15.03	0.27	2.89	4.05	الاهلى
Rayan     4.09     1.59     20.49     0.22     3.20     4.10     للإيل)       Otatar First Bank (GPC)     0.00     1.72     1.93.75     0.04     1.35     0.96     5-1-1-1-1-1-1-1-1-1-1-1-1-1-1-1-1-1-1-1	Intl. Islamic Bank	3.29	2.01	18.71	0.59	5.75	11.40	
National Leasing   0.00   0.72   1193.75   0.004   1.35   0.96   5.5	Rayan	4.09	1.59	20.49	0.22	3.20	4.10	الريان
العدادة الع	Qatar First Bank (QFC)	0.00	1.42	7.25	0.20	0.72	1.37	الأول QFC
מוצרים (142 מוצ	National Leasing	0.00	0.72	1193.75	-0.04	1.35	0.96	الاجارة
Imma	Dlala	0.00	1.88	40.88	0.07	1.74	1.50	دلالة
Banks   Financial Services   2.77   1.70   15.80   0.69   4.73   1.70   1.52   1.70   1.52   1.70   1.52   1.70   1.52   1.70   1.52   1.70   1.52   1.70   1.52   1.70   1.52   1.70	Qatar Oman	1.42	0.80	133.08	0.02	0.93	0.70	قطروعمان
Zad Holding Company     3.53     3.49     26.37     0.69     5.60     17.52     1.78     العلم العل	Inma	0.85	2.16	32.53	0.11	2.57	5.73	إنماء
الطبية المواقعة المعادلة المع	Banks & Financial Services	2.77	1.70	15.80	0.69	4.73		البنوك والخدمات المالية
Salam International   0.00   0.61   19.14   0.05   1.36   0.85   0.85   0.81   0.81   0.85	Zad Holding Company	3.53	3.49	26.37	0.69	5.60	17.52	زاد
Medicare   3.56   1.95   23.63   0.28   3.66   6.96   1.54   1.55   1.95   1	Qatar German Co. Med	0.00	6.36	162.72	0.01	0.28	1.88	الطبية
Cinema     1.87     1.46     89.92     0.03     2.24     3.20     Humania       Gatar Fuel     3.98     2.14     18.69     9.08     9.09     19.06     19.04     19.04     19.04     19.04     19.04     19.04     19.04     19.04     19.04     2.81     19.04     19.0	Salam International	0.00	0.61	19.14	0.05	1.36	0.85	السلام
العند البرادي المراجعة العند البرادي المراجعة العند البرادي المراجعة العند البرادي المراجعة	Medicare	3.56	1.95	23.63	0.28	3.66	6.96	الرعاية
vidam     0.00     1.84     0.00     -0.37     1.54     2.81       Mannai Corp.     4.13     1.58     28.01     0.61     4.81     7.25     2.81       Al Meara     5.00     2.43     19.42     0.98     7.75     18.00       Baladna     3.15     1.44     33.70     0.07     1.19     169       Julia     1.69     3.80     1.97     20.86     0.34     3.50       Ind. Manf. Co.     3.25     1.01     10.51     0.29     3.57     3.68     1.64     1.64     1.68     1.64     1.68     1.64     1.67     0.34     4.67     4.68     1.66     1.61     1.61     1.61     1.61     1.61     1.61     1.61     1.61     1.61     1.61     1.62     1.61     1.62     1.61     1.62     1.61     1.62     1.61     1.62     1.62     1.62     1.62     1.62     1.62     1.62     1.62     1.62     1.62     1.62     1.62     1.62     1.62     1.	Cinema	1.87	1.46	80.92	0.03	2.24	3.20	االسينما
Mannai Corp.   4.13   1.58   28.01   0.61   4.81   7.25   7.5	Qatar Fuel	3.98	2.14	18.69	0.98	9.09	19.06	قطر للوقود
العبد المعافرة المعا	Widam	0.00	1.84	0.00	-0.37	1.54	2.81	ودام
العبد المعافرة المعا	Mannai Corp.	4.13	1.58	28.01	0.61	4.81	7.25	مجمع المناعي
البنا العلم المنافق ا				19.42	0.98		18.00	
المنادية ال	Baladna	3.15	1.44	33.70	0.07	1.19	1.69	
National Cement Co.   6.31   1.03   12.67   0.34   4.67   4.68   1.04   1.04   1.05	Consumer Goods & Services	3.80	1.97	20.86	0.34	3.50		الخدمات والسلع الاستهلاكية
Industries Qatar   5.67   2.75   10.70   1.34   6.53   17.65   17.6	Ind. Manf. Co.	3.25	1.01	10.51	0.29	3.57	3.68	التحويلية
The Investors   0.00   1.54   31.20   0.03   0.92   1.96   1.9	National Cement Co.	6.31	1.03	12.67	0.34	4.67	4.68	الاسمنت
The Investors   0.00   1.54   31.20   0.03   0.92   1.96   1.9	Industries Qatar	5.67	2.75	10.70	1.34	6.53	17.65	صناعات قطر
Aamal   4.90   0.82   19.13   0.05   1.25   1.01   الخليج المواقع     Gulf International   0.00   1.03   15.84   0.03   1.75   1.90   العالم     Investment Holding   0.00   1.54   31.20   0.03   0.92   1.96   المستعدر القاطعة     Investment Holding   0.00   1.54   31.20   0.03   0.92   1.96   المستعدر المستع					0.03			المستثمرين
Gulf International     0.00     1.03     15.84     0.03     1.75     1.90     الخليج الدولية       Mesaieed     4.55     1.81     15.21     0.15     1.36     2.41     9       Investment Holding     0.00     1.54     31.20     0.03     0.92     1.96     1.96       John CO     4.49     1.50     8.49     0.15     1.14     1.76     1.00 </td <td>Electricity &amp; Water</td> <td>4.44</td> <td>1.47</td> <td>14.37</td> <td>1.33</td> <td>10.74</td> <td>17.87</td> <td>كهرياء وماء</td>	Electricity & Water	4.44	1.47	14.37	1.33	10.74	17.87	كهرياء وماء
Mesaieed 4.55 1.81 15.21 0.15 1.36 2.41   Investment Holding 0.00 1.54 31.20 0.03 0.92 1.96 1.96   Investment Holding 0.00 1.54 31.20 0.03 0.92 1.96 1.96   Indicatrials 5.06 1.97 11.75 0.37 2.63 1.00   Industrials 5.06 1.97 11.75 0.37 2.63 2.00   Gatar Insurance 4.14 0.77 13.40 0.16 3.40 2.42 2.00   Doha Insurance 6.00 0.88 11.15 0.15 2.38 2.07 1.86   General Insurance 0.00 0.32 22.93 0.11 5.86 1.86 1.86   Islamic Insurance 4.55 3.17 13.20 0.57 2.83 8.78 8.78   QLM 4.15 3.48 19.58 0.30 1.77 5.30 8.78   United Dev. Company 3.70 0.47 14.56 0.09 3.11 1.47 1.47   Barwa 5.11 0.64 11.79 0.29 5.36 3.39 3.99 1.26   Ezdan Holding 0.00 <td>•</td> <td>4.90</td> <td></td> <td></td> <td>0.05</td> <td>1.25</td> <td></td> <td>- 19</td>	•	4.90			0.05	1.25		- 19
Mesaieed     4.55     1.81     15.21     0.15     1.36     2.41       Investment Holding     0.00     1.54     31.20     0.03     0.92     1.96     1.96       Indicatrials     5.06     1.97     11.75     0.37     2.63     1.00     <	Gulf International			15.84	0.03	1.75	1.90	
المكور الملاحث المكور الملاحث المكور الملاحث المكور الملاحث المكور الملاحث المكور الملاحث المكور المكاحث المك	Mesaieed	4.55	1.81		0.15	1.36	2.41	
المكود المراحة المراح	Investment Holding							استثمار القابضة
Industrials     5.06     1.97     11.75     0.37     2.63     Lead Insurance     Auxiliary     Auxiliary     2.42     Lead Insurance     Auxiliary     Auxiliary     2.42     Auxiliary	•	4.49			0.15		1.76	قامكو
Qatar Insurance 4.14 0.77 13.40 0.16 3.40 2.42 قطر   Doha Insurance 6.00 0.88 11.15 0.15 2.38 2.07 قالم الماحة   Illager Insurance 0.00 0.32 22.93 0.11 5.86 1.86 1.86   Alkhaleej Takaful 2.31 1.51 20.40 0.16 2.07 3.20 3.20   Islamic Insurance 4.55 3.17 13.20 0.57 2.83 8.78 3.88   Illamic Insurance 4.15 3.48 19.58 0.30 1.77 5.30 9.70   QLM 4.15 3.48 19.58 0.30 1.77 5.30 9.70   Insurance 4.21 0.88 13.83 0.22 2.47 1.71 1.71   United Dev. Company 3.70 0.47 14.56 0.09 3.11 1.47 1.41 1.41 1.47 1.41 1	·							
General Insurance 0.00 0.32 22.93 0.11 5.86 1.86   Alkhaleej Takaful 2.31 1.51 20.40 0.16 2.07 3.20   Islamic Insurance 4.55 3.17 13.20 0.57 2.83 8.78   QLM 4.15 3.48 19.58 0.30 1.77 5.30 8.78   QLM 4.15 3.48 19.58 0.30 1.77 5.30 9.7   United Dev. Company 3.70 0.47 14.56 0.09 3.11 1.47 1.47   Insurance 4.21 0.88 13.83 0.22 2.47 1.47 1.47 1.47 1.47 1.47 1.47 1.47 1.47 1.47 1.47 1.47 1.47 1.47 1.47 1.44 1.47 1.47 1.44 1.47 1.44 1.47 1.44 1.47 1.44 1.47 1.44 1.47 1.44 1.47 1.44 1.47 1.44 1.44 1.47 1.44 1.44 1.44 1.44 1.44 1.44 1.44 1.44 1.44 1.44 1.44 1.44 1.44 1.44 1.44 1.44 1.44 1.44 1.44 1.4	Qatar Insurance	4.14	0.77		0.16	3.40	2.42	قطر
General Insurance 0.00 0.32 22.93 0.11 5.86 1.86   Alkhaleej Takaful 2.31 1.51 20.40 0.16 2.07 3.20   Islamic Insurance 4.55 3.17 13.20 0.57 2.83 8.78   QLM 4.15 3.48 19.58 0.30 1.77 5.30 9.20   QLM 4.15 3.48 19.58 0.30 1.77 5.30 9.20   Insurance 4.21 0.88 13.83 0.22 2.47 0.00 1.47 <	Doha Insurance							-
Alkhaleej Takaful   2.31   1.51   20.40   0.16   2.07   3.20   3.20   الخليج التكافلي     Islamic Insurance   4.55   3.17   13.20   0.57   2.83   8.78   8.78     Iversidade (Insurance)   4.15   3.48   19.58   0.30   1.77   5.30   9.79     Insurance   4.21   0.88   13.83   0.22   2.47   1.47   1.47     United Dev. Company   3.70   0.47   14.56   0.09   3.11   1.47 <t< td=""><td></td><td></td><td></td><td></td><td></td><td></td><td></td><td>-</td></t<>								-
الأسلامية العلقات العالمية العلقات العالمية العلقات العالمية العلقات العالمية العلقات								الخليج التكافلي
QLM 4.15 3.48 19.58 0.30 1.77 5.30 إكوال العامين   Insurance 4.21 0.88 13.83 0.22 2.47 التأمين   United Dev. Company 3.70 0.47 14.56 0.09 3.11 1.47 1.47   Barwa 5.11 0.64 11.79 0.29 5.36 3.39 3.39 1.26   Ezdan Holding 0.00 1.05 229.82 0.00 1.22 1.31 3.31 1.31 3.48   Mazaya 0.00 1.01 0.00 -0.21 0.85 0.87 3.70 3.70 1.50 0.04 1.86 0.87 3.70 3.70 1.50 0.04 1.86 0.08 9.25 0.0redoo   Vodafone Qatar 3.70 1.51 16.82 0.08 1.09 1.63 9.25 0.0redoo   Vodafone Qatar 3.37 1.41 12.81 0.19 3.47 3.70 1.51 16.82 0.08 1.09 1.63 3.51 3.67 1.01 1.02 0.38 3.53 4.35 4.01 1.01 1.02 0.38 3.53 4.35 4.35 4.31 1.01 1.02 0.38 3.53 </td <td>•</td> <td></td> <td></td> <td></td> <td></td> <td></td> <td></td> <td></td>	•							
التأمين 1.0 التحداة للتنمية 1.47 المتحداة التنميا 1.47 المتحداة التنميا 1.47 المتحداة التنميا 1.47 المتحداة 1.48 المتحداة 1.49 المتحداة 1.49 المتحداة 1.49 المتحداة 1.49 المتحداة 1.40 المتحداة	QLM							کیو اِل اِم
United Dev. Company 3.70 0.47 14.56 0.09 3.11 1.47 المتحدة للتنمية   Barwa 5.11 0.64 11.79 0.29 5.36 3.39 9.29   بروة 9.00 1.05 229.82 0.00 1.22 1.31 1.31   Mazaya 0.00 1.01 0.00 -0.21 0.85 0.87 0.87   Meal Estate 3.67 0.61 15.00 0.04 1.86 — Перан Вар								
Barwa 5.11 0.64 11.79 0.29 5.36 3.39 3.39   Ezdan Holding 0.00 1.05 229.82 0.00 1.22 1.31 العاد المنافة   Mazaya 0.00 1.01 0.00 -0.21 0.85 0.87 0.87   Meal Estate 3.67 0.61 15.00 0.04 1.86 0.87 Doredoo   Vodafone Qotar 3.70 1.51 16.82 0.08 1.09 1.63 0.63 Doredoo   Vodafone Qatar 3.37 1.41 12.81 0.19 3.47 0.163 0.10 0							1.47	
Ezdan Holding 0.00 1.05 229.82 0.00 1.22 1.31 العقرات   Mazaya 0.00 1.01 0.00 -0.21 0.85 0.87 0.87   Real Estate 3.67 0.61 15.00 0.04 1.86 0.01 0.63 9.25 Ocredoo   Vodedoo 3.26 1.24 11.96 0.01 6.63 9.25 Ocredoo   Vodafone Qatar 3.70 1.51 16.82 0.08 1.09 1.63 1.63 1.63   Vedeloc Gueleo Eccoms 3.37 1.41 12.81 0.19 3.47 1.02 0.04 1.28 1.02 0.04 1.02 0.04 1.02 0.04 1.02 0.04 1.03 <th< td=""><td>. ,</td><td></td><td></td><td></td><td></td><td></td><td></td><td>ي وة</td></th<>	. ,							ي وة
Mazaya 0.00 1.01 0.00 -0.21 0.85 0.87 0.87   Real Estate 3.67 0.61 15.00 0.04 1.86 9.25 Ooredoo   Vodafone Qotar 3.70 1.51 16.82 0.08 1.09 1.63 9.25 Ooredoo   Vodafone Qatar 3.70 1.51 16.82 0.08 1.09 1.63 9.25 Ooredoo   Italicoms 3.37 1.41 12.81 0.19 3.47 1.02 1.02 1.02 1.02 1.02 1.02 1.02 1.02 1.02 1.02 1.02 1.02 1.02 1.03 1.03 1.03 1.03 1.03 1.03 1.03 1.03 1.03 1.03 1.03 1.03 1.03 1.03 1.03 1.02 1.02 1.02 1.03								
Real Estate 3.67 0.61 15.00 0.04 1.86 1.86   Ooredoo 3.26 1.24 11.96 0.01 6.63 9.25 Ooredoo   Vodafone Qatar 3.70 1.51 16.82 0.08 1.09 1.63 1.63 1.63 1.62 1.02 1.02 1.02 1.02 1.02 1.02 1.02 1.02 1.02 1.02 1.02 1.02 1.02 1.02 1.02 1.02 1.03 1.02 1.03 1.03 1.03 1.03 1.03 1.03 1.02 1.03 1.02 1.03 1.02 1.03 1.03 1.02 1.03	•							
Ooredoo 3.26 1.24 11.96 0.01 6.63 9.25 Ooredoo   Vodafone Qatar 3.70 1.51 16.82 0.08 1.09 1.63 9.25 Ooredoo   Telecoms 3.37 1.41 12.81 0.19 3.47 1.02 10.20 <td></td> <td></td> <td></td> <td></td> <td></td> <td></td> <td></td> <td>العقارات</td>								العقارات
Vodafone Qatar 3.70 1.51 16.82 0.08 1.09 1.63 1.63   Telecoms 3.37 1.41 12.81 0.19 3.47 3.47 1.41 1.41 1.50 0.64 12.96 10.20 10							9.25	
Telecoms 3.37 1.41 12.81 0.19 3.47 3.47 الأصالات   Qatar Navigation 2.92 0.74 12.50 0.64 12.96 10.20   Gulf warehousing Co 2.28 1.21 11.02 0.38 3.53 4.35   Nakilat 2.93 2.22 15.35 0.24 1.58 4.01   Transportation 2.89 1.32 14.03 0.32 3.52								
Qatar Navigation 2.92 0.74 12.50 0.64 12.96 10.20   Gulf warehousing Co 2.28 1.21 11.02 0.38 3.53 4.35   Nakilat 2.93 2.22 15.35 0.24 1.58 4.01   Transportation 2.89 1.32 14.03 0.32 3.52								
Gulf warehousing Co 2.28 1.21 11.02 0.38 3.53 4.35   Nakilat 2.93 2.22 15.35 0.24 1.58 4.01   Transportation 2.89 1.32 14.03 0.32 3.52							10.20	
Nakilat 2.93 2.22 15.35 0.24 1.58 4.01   Transportation 2.89 1.32 14.03 0.32 3.52	•							
Transportation 2.89 1.32 14.03 0.32 3.52	Ü							•
							4.01	
	Market	2.73	2.17	18.77	0.31	2.71		, , ,

Source: Refinitiv Eikon; Note: The above-mentioned indicators were calculated according to the latest reliable financial data.

# **DISCLAIMER**

It is understood that any opinions expressed by Commercial Bank Financial Services or its affiliates as to the commentary, market information, and future direction of prices of specific securities reflects the views of the individual analyst who issued them, and not necessarily represent the views of Commercial Bank Financial Services or its affiliates in any way. In no event shall CBFS or its affiliates have any liability for any direct or indirect losses incurred in connection with any decision made, action or inaction taken by any party in reliance upon the information provided in this materials or for any delays, inaccuracies, errors in, or omissions of the said information.



Contact: Commercial Bank Financial Services Dealing Room +974 - 44495050 www.cbfin.qa